ARM928XF



Multi-Constellation Triple-Band Antenna

Frequency Coverage: GPS L1, L2, L5 | GALILEO E1, E5a, E5b | BEIDOU B1, B2a, B2b | GLONASS G1, G2 | NavIC L5 + L-band

Calian is excited to announce that it has added the ARM928XF triple-band plus L-Band GNSS antenna to its industry-leading line of GNSS antenna products. The ARM928XF employs Calian's patented Accutenna® technology providing GPS/QZSS L1/L2/L5, GLONASS-G1/G2/G3, Galileo E1/E5a/E5b, and BeiDou B1/B2a/B2b + L-Band coverage. The ARM928XF antenna is designed for precision triple-frequency positioning where lightweight and a low profile are important.

The ARM928XF antenna is available in two form factors one includes a 100 mm integrated ground plane, weighing 140 g, and the other one is 83mm in diameter and weighs 138 grams. Both are 19 mm tall and support the ARINC mini bolt pattern of 2.0" x 1.66". Calian's ARM928XF is one of the smallest and lightest housed triple-band precision Mini ARINC GNSS antennas on the market. It has a very tight average phase center variation of less than 10 mm for all frequencies and overall azimuths and elevation angles. In addition to supporting two form factors both models are available with Low Earth Orbit (LEO) qualified components.

Housed in a weatherproof enclosure, the ARM928XF is available in four versions. Model ARM928XF-1 (ARM928XF-1-S LEO Space qualified components) has an integrated 100mm ground plane, Model ARM928XF-2 (ARM928XF-2-S LEO Space qualified components) is 83 mm in diameter. All models are available with either a female SMA or TNC connector.

The new ARM928XF antenna supports Calian's eXtended Filtering (XF) technology. Worldwide the radio frequency spectrum has become congested as many new LTE bands have been activated, and their signals or harmonic frequencies can affect GNSS antennas and receivers. In North America, the planned Ligado service, which will broadcast in the frequency range of 1526 to 1536 MHz, can affect GNSS signals. Similarly, new LTE signals in Europe [Band 32 (1452 – 1496 MHz)] and Japan [Bands 11 and 21 (1476 – 1511 MHz)] have also affected GNSS signals. Calian's XF technology mitigates all these signals.





Configuration -2

Applications

- Autonomous vehicle tracking and guidance
- Precise GNSS positioning
- Precision agriculture
- Triple-frequency RTK and PPP receivers
- Law enforcement and public safety
- Augmented GNSS positioning

Features

- Very low noise preamp (< 2.5 dB typ.)
- Tight phase centre variation
- High-gain LNA (28 dB typ.)
- Low current (32 mA typ.)
- ESD circuit protection (15 kV)
- Invariant performance from 2.5 to 16 VDC
 IP69K (non-space), REACH, and RoHS
 compliant

Benefits

- Excellent interference mitigation
- Excellent multipath rejection
- Increased system accuracy
- Excellent signal-to-noise ratio

About Calian: With global headquarters and manufacturing in Ottawa, Canada, Calian is a leading manufacturer of highprecision antennas and components for Global Navigation Satellite System (GNSS) applications. Calian's mission is to support the needs of a new generation of positioning systems by delivering unprecedented antenna precision at competitive prices. Learn more at www.calian.com/gnss Contact us: info.gnss@calian.com T: +1 613 591-3131

Multi-Constellation Triple-Band Antenna

Frequency Coverage: GPS L1, L2, L5 | GALILEO E1, E5a, E5b | BEIDOU B1, B2a, B2b | GLONASS G1, G2 | NavIC L5 + L-band

Antenna - Measured with a 100 mm Ground Plane

Technology

Mechanicals

Weight

Mount

Radome

Environmental

Vibration

Other Tests

Compliance

Parts and Labour

IP Rating

Warranty

Shock Salt Fog

Available Connectors

Operating Temperature Storage Temperature

Size

Dual-feed Stacked RHCP ceramic patch

			Gain	Axial Ratio
			dBic typ. at Zenith	dB at Zenith
GNSS				
		L1	4.0	< 1.0
GPS / QZSS		L2	4.0	< 1.0
		L5	-1.5	< 1.5
GLONASS		G1	2.5	< 1.5
		G2	2.5	< 1.5
		G3	2.5	< 1.5
		E1	4.0	< 1.0
Galileo		E5A	-1.5	< 1.5
Gameo		E5B	2.5	< 1.5
		E6	-	-
BeiDou		B1	4.0	< 1.0
		B2	2.5	< 1.5
		B2a	-1.5	< 1.5
		B3	-	-
IRNSS / NavIC		L5	-1.5	< 1.5
QZSS		L6	-	-
L-Band Services (1525 MHz - 1559 MHz)			3.5	< 1.0
Satellite Communications	5			
Iridium			-	-
Globalstar			-	-
Other				
Axial Ratio at 10° -		Efficiency	-	
PC Variation	PC Variation ± 8 mm		PCO	-

See mechanical drawing

ARINC Mini (2" · 1.66")

TNC and SMA Female

-65 °C to 125 °C

-70 °C to 125 °C

IP69K (non-space)

3-year standard warranty

Radome: Thermoplastic, Base: Aluminum

MIL-STD-810-G - 514.6, NASA-STD-7001B

Humidity (Method 507.4), Temp. (DO-160D)

MIL-STD-810-G - Test Method 516.7

MIL-STD-810-H - Test Method 509.7

IPC-A-610, FCC, RED / CE Mark, RoHS, REACH

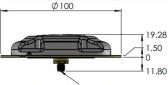
140g (-1), 138g (-2)

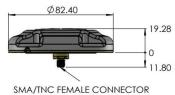
Low Noise Amplifier (LNA) - Measured at 3V and 25°C

Frequen	cy Bandwith	Out of Band Rejection		
Lower Band	1164 - 1255 MHz	≥ 70 dB @ ≤ 1050 MHz ≥ 65 dB @ ≤ 1125 MHz ≥ 70 dB @ ≥ 1350 MHz		
L-Band Corr.	1539 - 1559 MHz	≥ 65 dB @ ≤ 1500 MHz		
Upper Band	1559 - 1606 MHz	≥ 65 dB $@$ ≤ 1525 MHz ≥ 05 dB $@$ ≤ 1525 MHz ≥ 05 dB $@$ ≤ 1536 MHz ≥ 30 dB $@$ ≥ 1626 MHz ≥ 65 dB $@$ ≥ 1650 MHz		
Architecture Gain	eXtended 28 dB typ	Filtering ., 25 dB min.		
Noise Figure	2.5 dB ty	0.		

Gain	28 dB typ., 25 dB min.
Noise Figure	2.5 dB typ.
VSWR	< 1.5:1 typ., 2:1 max.
Supply Voltage Range	2.5 to 16 VDC nominal, up to 50 mV p-p ripple
Supply Current	32 mA typ.
ESD Circuit Protection	15 kV air discharge
P 1dB Output	11 dBm typ.
Group Delay	12 ns @ (L1+G1), 7 ns @ (L5+L2+G2)

Mechanical Diagram



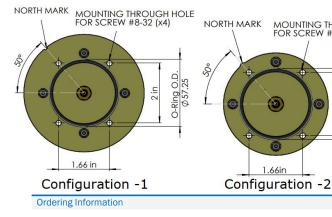


MOUNTING THROUGH HOLE FOR SCREW #8-32 (x4)

0-Ring 0.D. Ø57.25

2in

SMA/TNC FEMALE CONNECTOR



Part Number

33-ARM928XF-Y-XX; add -S for 'Space'

where Y = configuration: 1 = 10cm GP | 2 = Standard GP where XX = female connector: 01 = TNC | 07 = SMA S = LEO Space Qualified Components

 \mathbf{b}

1.66in

Please refer to our Ordering Guide to review available radomes and connectors at: https://at.calian.com/gnss/information-support/part-number-ordering-guide/

© 2025 Calian Ltd. All rights reserved. Calian, the "Confidence. Engineered." tag line and the Calain logo are trademarks or registered trademarks of Calian Inc. and/or its affiliates in Canada and certain other countries. All other trademarks mentioned in this document are the property of their respective owners. The information presented is subject to change without notice. Calian assumes no responsibility for any errors or omissions in this document. Calian hereby disclaims any or all warranties and liabilities of any kind.

