

# High Gain Lens Horn Antenna 170 to 260 GHz, WR04, 40 dBi Gain

# **DESCRIPTION**

Anteral's High Gain Lens Horn Antennas are composed by a rectangular waveguide feeder with high quality standard flange that illuminates a **plano-convex** Teflon (PTFE) lens in order to apply phase correction and achieve superior performance with minimum size. The lenses are designed with optimized hyperbolic profile to reduce the aberration to the minimum. The whole system is encapsulated inside an aluminum cylinder that gives high robustness and it counts with a flat side to be the antenna able to stand in a flat surface.

The HGLHA-40-WR04 model operates between 170 and 260 GHz with 43 dBi nominal mid-band gain and a typical VSWR of 1.5.

### **APPLICATIONS**

High Gain Lens Horn Antennas are especially useful when high gain is required with the minimum size. Therefore, these antennas are widely used in radar applications, communication and meteorological systems among others.

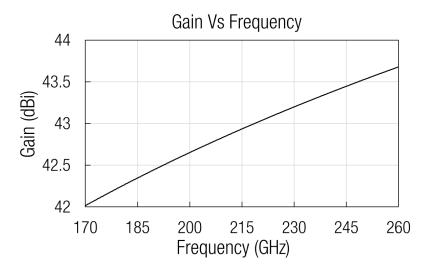
Anteral also offers their Lens Horn Antennas that exhibit also high gain (>30 dB) with minimum size at frequencies from 8 to 170 GHz.

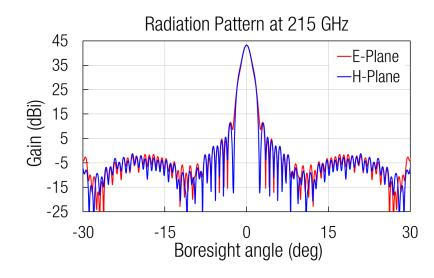
www.anteral.com



# **ELECTRICAL SPECIFICATIONS**

Parameter	Minimum	Typical	Maximum
Frequency	170 GHz	215 GHz	260 GHz
Gain	42.0 dBi	43.0 dBi	43.7 dBi
3 dB Beamwaist, E-plane		1.2 deg	_
3 dB Beamwaist, H-plane		1.1 deg	
Sidelobe, E-plane		-31 deg	-25 dB
Sidelobe, H-plane		-34 dB	-32 dB
S11		-14 dB	-11 dB





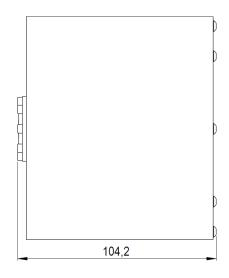


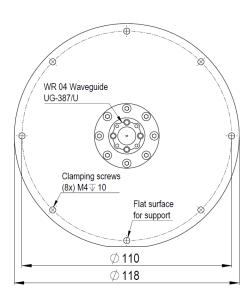
# **MECHANICAL SPECIFICATIONS**

Parameter	Description
Antenna Port*	WR-04 (1.0922 mm x 0.5461 mm)
Flange	UG-387/U
Total length	104.2 mm
Total diameter	118 mm
Total weight	850 g
Horn Material	Aluminum
External Color	Ruby Red

## **MECHANICAL OUTLINE**

www.anteral.com





#### Additional notes

Gain and radiation pattern data are simulated. Actual values could vary slightly. Return loss data is measured from a sample. Actual values could vary slightly. The return loss performance of all items is checked before delivery.