

E-Band X3 Frequency Extender, +18 dBm Output Power

Description:

Model STE-KF312-18-S1 is a high ouput power E-Band X3 frequency extender that uses an input frequency range of 20 to 30 GHz at +5 dBm along with harmonic generation and filtering to produce a 60 to 90 GHz RF signal at +18 dBm. The extender is designed and manufactured as a bench top unit to extend the low frequency synthesizer or sweeper without losing all of the functionalities and features. The extender also features adjustable legs, which can also be removed, to allow for an easy test set up.



Features:

- Full Waveguide Band Operation
- X3 Frequency Extension
- Low Harmonic Emission

Applications:

- Test Lab
- Network Analyzer Systems
- Automatic Test Set
- Antenna Range

Electrical Specifications:

Parameter	Minimum	Typical	Maximum
Output Frequency	60 GHz		90 GHz
Input Frequency	20 GHz		30 GHz
Output Power		+18 dBm	
Input Power		+5 dBm	+20 dBm
Input Return Loss		10 dB	
Output Return Loss		10 dB	
Harmonic Suppression		-15 dBc	
Spurious Suppression	_ / N	-60 dBc	195
Voltage Input	The same of the sa	+12 V/800 mA	+15 V
Specification Temperature		+25 °C	
Operation Temperature	0 °C		+50 °C

Mechanical Specifications:

Item	Parameter	
Input Port	K (F)	
Output Port	WR-12 Waveguide with UG-387/U Flange	
DC Bias	2.5 mm DC Jack (AC-to-DC power converter included)	
DC Bias Switch	On-Off Rocker Switch with Indicator Light	
Finish	Black Anodized	
Weight	2 lbs.	
Size	6.15" (W) x 6.89" (L) x 3.20" (H)	
Outline	TE-E1	

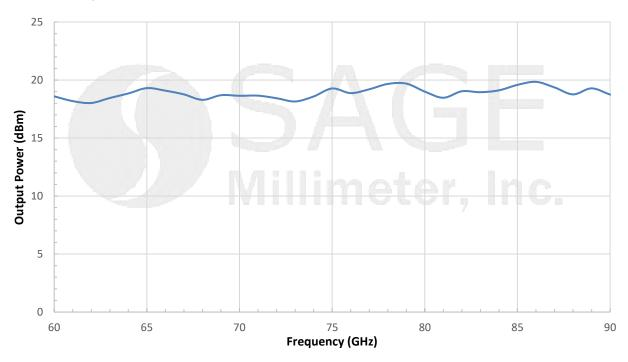


www.sagemillimeter.com | 3043 Kashiwa Street, Torrance, CA 90505 Phone: 424-757-0168 | Fax: 424-757-0188 | Email: sales@sagemillimeter.com

E-Band X3 Frequency Extender, +18 dBm Output Power

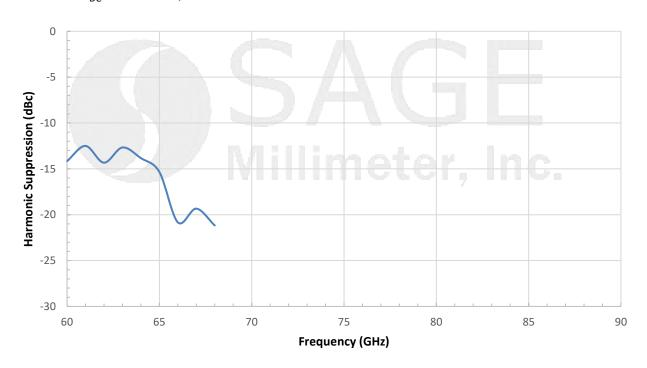
Output Power vs. Frequency

Bias: +12 V_{DC}/831 mA, Input: +5 dBm



Harmonic Suppression vs. Frequency

Bias: $+12 V_{DC}/831 \text{ mA}$, Input: +5 dBm

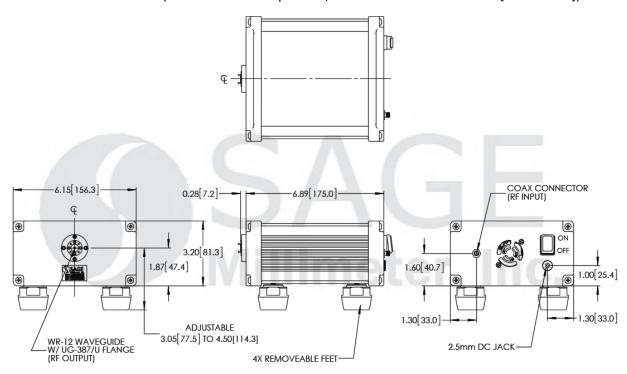




www.sagemillimeter.com | 3043 Kashiwa Street, Torrance, CA 90505 Phone: 424-757-0168 | Fax: 424-757-0188 | Email: sales@sagemillimeter.com



Mechanical Outline: (Unless otherwise specified, all dimensions are in inches [millimeters])



Note:

- All data presented is collected from a sample lot. Actual data may vary unit to unit.
- All testing was performed under +25 °C case temperature.
- SAGE Millimeter, Inc. reserves the right to change the information presented without notice.

Caution:

- Exceeding absolute maximum ratings of the device will damage the device.
- Proper torque, 8.0 ± 0.15 inch-pounds (0.90 \pm 0.02 Nm), should be applied. **SAGE Millimeter** torque wrench, model SCH-08008-S1, is highly recommended.
- Any foreign objects in the waveguide will cause performance degradation and may damage the device.



www.sagemillimeter.com | 3043 Kashiwa Street, Torrance, CA 90505 Phone: 424-757-0168 | Fax: 424-757-0188 | Email: sales@sagemillimeter.com